Ash Class Parent Information Meeting



Teaching staff:


Mrs Bansal

Support Staff:

Every morning – Mrs Spriggs Monday - Thursday – Mrs Attiq

What do children need every day?

- Correct uniform
- Suitable school bag
- Coat
- Water bottle for classroom
- Reading journal and reading book
- PE Kit on their peg
- Homework handed out on Friday and
- returned by the following Wednesday.



Timetable



Howes Community Primary School



Ash Autumn Timetable 2023


Day	8.45	9.00	9.30	10.00	10.30	10.45	11.45	12.00	1.00	1.30	2.30	3.00
	9.00	9.30	10.00	10:30	10.45	11.45	12.00	1.00	1:30	2.30	3.00	3.25
Monday	Register Letter Formation	Phonics	Reading	English	В	Maths	Hand- writing	L	Time to Talk PPA	Music PPA	PSHE PPA	Story PPA
Tuesday	Register Letter Formation	Phonics	Reading	English	R	Maths	Hand- writing	U	Phonics HFW Words/C atch up	Top Art/DT/Geogr		Story
Wednesday	Register Letter Formation	Phonics	Reading	English	E	Maths	Hand- writing	N	Phonics HFW Words/C atch up	Scie	nce	Library
Thursday	Register Letter <u>formation</u>	Phonics	Reading	English	Α	Maths	Hand- writing	C	Phonics HFW Words/C atch up	PE Indoor	Computing	Story
Friday	Register /letter formation	Assembly	Phonics	English	K	Maths Fluency	Hand- writing	Н	Phonics HFW Words/C atch up	PE Outdoor	RE	Story




Be the best that you can be!

P.E.

PE Days are **Thursday** (indoor) and **Friday** (outdoor)





ALL Children MUST have the correct kit:

- Plain white t-shirt
- Plain black shorts/joggers
- Black hoodie
- Suitable trainers must be a change of shoes All kit to be kept in a separate bag which stays in school all half term.

If children do after school clubs they will need a separate kit for this which they can then go home in.

	Day	Club	Provider	Children eligible	Time	Number of weeks running	Cost	Spaces
	Monday	Taekwondo	Neil	Years 2, 3, 4, 5, 6	3:30-4:30	12	£3.50 a week Payment of £42	15
	Monday	Bilingua Sing	Mrs Ellefredt	Years 1, 2	3:30-4:15	12	£3.50 a week Payment of £42	10
	Tuesday	Girls football	School	Years 2, 3, 4, 5, 6	3:30-4:30	12	Free	15
	Tuesday	Boys football	School	Years 5, 6	3:30-4:30	12	Free	15
	Tuesday	Board games	School	Years 3, 4, 5, 6	3:30-4:30	12	Free	15
	Wednesday	Football	Sky Blues in the Community	Years 2, 3, 4	3:30-4:30	12	£3.50 a week Payment of £42	15
	Wednesday	Forest Schools	School	Years 3, 4, 5, 6	3:30-4:30	12	Free	15
1	Thursday	Dance	Ascension	Years 1, 2, 3, 4, 5, 6	3:30-4:30	12	£3.50 a week Payment of £42	15
	Thursday	Lego Club	School	Years 1, 2	3:30-4:30	12	Free	15
	Thursday	Knit and Natter	School	Years 3, 4, 5, 6	3:30-4:30	12	Free	10
/	Friday	Homework Club	School	Years 1, 2, 3, 4, 5, 6	3:30-4:30	12	Free	15



Homework

Every week:

Reading – children should aim to read at home for approximately 30 minutes every day. They should record the reading (eg book title/page numbers completed) in their journal.

Maths –work sheet/task – Friday

Spelling – Games on spelling shed to practice weekly spellings– Friday



Termly 'I Choose' homework – grid of activities linked to English text and Topic. Children choose at least 6 activities and complete these over the term. To be competed in homework book.

Children present their homework to the class at the end of every term in a "show and tell" presentation session.

Homework

Termly 'I Choose' homework

Autumn 1 – Ash class English and Topic Creative homework

Please remember to play Edshed and Numbots each week as well as reading your home reading book daily. Your child should have log on details in the back of their Home School Journal. We check this in school each week and reward children who complete the activities set.

Additionally, help your child complete 3 of the activities on the grid below. These can be completed in their homework books.

Character description

Draw and write a description of a character from your favourite book. You can describe the face, hair body, <u>voice</u> and clothes of the character.

Science and art

Go for a walk in the park, down the street or in you garden with an adult and draw the plants, trees and flowers that you see.

Art and History

Draw and write about a toy from the past.



Retell

Retell one of the following stories:

- Three Little Pigs
Goldilocks and the Three Page

- Goldilocks and the Three Bears
 - The Three Billy Goat Gruff



Art

Draw a flower and use lines of different thickness.



Computing

What technology do you use at home? Work with an adult to research toys from the past. Write down 3 things that you have found out.

Science

Draw and label the features of a tree, plant or flower.



Art

Draw your favourite toy. What do you like about it? What does it look like?



Design technology


Make your own hand or finger puppet at home. You could use a sock, any material or paper.





School Values

Friendship Respect Integrity Equality Nurture Determination





English

Autumn 1

Traditional tales
Tabby McTat
Avocado baby








Writing outcomes:
Character description
Retelling the story

Autumn 2

The Day the Crayons Quit Christmas Advert



Writing outcomes: Writing a letter



How to help your child with Reading

Listening to your child read can take many forms:

- First and foremost, focus developing an enjoyment and love of reading.
- Enjoy stories together (even in your home language) reading stories to your child is equally as important as listening to your child read.
- Read a little at a time but often!
- Talk about the story before, during and afterwards discuss the plot, the characters, their feelings and actions, how it makes you feel, predict what will happen and encourage your child to have their own opinions.
- Look up definitions of words together you could use a dictionary, the internet or an app on a phone or tablet.
- All reading is valuable it doesn't have to be just stories. Reading can involve anything from fiction and non-fiction, poetry, newspapers, magazines, football programmes, TV guides.
- Visit the local library it's free!





How to help your child with Writing

There are a few things you can do at home to help encourage your child's writing skills.

- Make writing fun! Handwriting does not have to be boring! Let children practise writing letters in sand, water or paint, or use white boards or blackboards.
- Always encourage children to punctuate their sentences with a full-stop and capital letter.
- Encourage your child to rehearse their sentence out loud before they write it down.

Suggestions for writing:

- Let children write a small part of your shopping list. Let them be responsible for carrying their list and finding those items when you go to the supermarket.
- -Use magnetic letters on the fridge to spell out a message. Encourage your child to write their name, spell words and organise the letters into alphabetical order.
- -Writing for a real purpose e.g. writing cards, shopping lists, or letters to relatives can be motivating real life reasons for writing.
- -After making a cake or doing a craft activity, challenge children to write the recipe or instructions for someone else to use.
- -Write an information page or booklet about something they find interesting e.g. spiders, Dr Who, dinosaurs, cats, etc. Draw a picture and label it or write a caption to go with it.

Show your appreciation: praise and encourage, even for small successes!



Science

Science Year 1	Plants – identify and name	Seasonal changes – seasons and	Animals including humans –	Seasonal changes – seasons and	Materials – identify and name	Seasonal changes – seasons and
	common;	weather	identify	weather	common,	weather
	basic		and name		simple	
	structure of		common;		properties.	
	flowering		fish,			
	plants and		amphibians,			
	trees.		reptiles, birds			
			and			
			mammals;			
			carnivores,			
			herbivores			
			and			
			omnivores;			
/			basic human			
			body parts			
			and link to			
			senses.			




Topic – The Toys that time forgot

Week	Subject	Learning				
1	History	Sharing our favourite toys.				
2	History	Looking at toys from the past.				
3	History	Looking at the evolution of teddies.				
4	History	Interviewing grandparents about their toys.				
5	History	Visit to the Black Country Museum.				
6	History	Exploring toys from the past.				
7	Art	Learning how to draw texture				
8	Art	Drawing toys.				
9	DT	Designing a hand puppet.				
10	DT	Sewing a hand puppet.				
11	DT	Sewing a hand puppet.				

Useful Websites







iii ReadTheory









Key Dates

20.9.23 Flu immunisations

26.9.23 Phonics and pizza session for parents and carers

29.9.23 McMillan coffee morning

2.10.23 Black History Week

9.10.23 Online safety workshop for parents and carers

18.10.23 Black Country Museum Visit

24,10.23 Parent Maths workshop

27.10.23 Cedar class assembly

17.11.23 Children in Need

30.10.23 - 3.11.23 Half term break (School closed)

21.11.23 Parents reading workshop

23.11.23 Individual photographs

4.12.23 Ash class Parent/carers consultations

6.12.23 Whole school parent consultations

8.12.23 Christmas Fayre

13.12.23 EYFS and KS1 Gruffalo pantomime

14.12.23 Oak and Ash nativity

22.12.23 Last day of term





INTERNET SAFETY WORKSHOPS FOR PARENTS & CARERS

FREE ONLINE workshop for parents and carers to help keep their **children safe online**. Hosted by WestMidlands Police in partnership with Coventry City Council's Prevent Team.

We will share **guidance and strategies** on how to make the internet a safer experience for children.

The following topics will be explored:

- Apps and appropriate ages
- Safety settings
- · Grooming, sexting, bullying, radicalisation and extremism
- Gaming
- Introducing house rules
- How to approach conversations and what to do if your child is a victim









